Neenu Thomas

Current address : Meppully House Kuttikad P.O. Chalakudy 680 724 Thrissur Kerala,India Mobile: +919061153785 Email: <u>neenuthomas517@gmail.com</u>



SUMMARY

Enthusiastic Radiologic technologist with 5 years of experience in radiographic field and currently conducting radiographic procedures for a busy demanding department. Demonstrates dedicated work ethics, passion for learning and training and ability to work under pressure, whilst maintaining a high standard of professional practice.

SKILLS

- General X-Rays
- Magnetic Resonance Imaging
- Computerized Tomography
- Fluoroscopic Procedures

EDUCATION AND LICENSE

- Diploma in Medical Imaging Technology, Christian Medical Association of India (Jubilee Mission Medical College & Research Institute, Thrissur, Kerala, India) period of 2014 to 2016.
- Indian Society of Radiographers and Technologists (ISRT) Reg Num: LM-MI 8894/2016

EMPLOYMENT DETAILS

Kinder Multispecialty Hospital,KOCHI Job Title: Diagnostic Radiographer

Duties and Responsibilities:

- Explain the procedure and discuss the scan with the patient to ensure they are verbally consented and prepared physically and mentally.
- Utilizing adequate radiation protection equipment's for patients and colleagues
- Maintaining an awareness of the complications and reactions associated with all procedures; recognize the changes in patients and initiates appropriate response in case of emergency.
- Performing CT scans Full body protocols including plain and contrast studies)
- Maintaining responsibility and accountability for achieving and permanent storage of the images.
- Executing quality assurance and control as set by the hospital standards.

- C-arm procedures
- Film Evaluation
- Radiation protection
- PACS

26th October 2020 to present

- Responsible for the correct preparation and safety of the patient in the MRI scanner
- Respond correctly to situations where the patient's life is at risk, by providing swift and accurate images in a calm and professional manner.

St. James Hospital, Chalakudy Job Title: Diagnostic Radiographer

Nov 2019 to Aug 2020

- Maintaining an awareness of the complications and reactions associated with all procedures; recognize the changes in patients and initiates appropriate response in case of emergency.
- Executed proper quality checks for all machines in a routine manner.
- Ensured radiation protection devices to patients and coworkers.
- Perform general X rays (Portable X-rays).

Amala Institute of Medical Science, Thrissur, Kerala, India Job Title: DiagnosticRadiographer

16th Jan 2017 to 14th Sep 2019

- Performed all kinds of CT Scans including Angios and Guided Core Biopsies
- To be responsible for the correct preparation and safety of the patient in the MRI scanners.
- To explain the procedure and discuss the scan with the patient to ensure they are verbally consented and prepared physically and mentally.
- Executed proper quality checks for all machines in a routine manner.
- Ensured radiation protection devices to patients and coworkers.

Machines I Have Experience With: -

- DIGITAL RADIOGRAPHY 1000 M A PHILIPS DURA DIAGNOST,
- DIGITAL RADIOGRAPHY DEFINUM 7000 GE
- SIEMENS X-RAY MACHINE 800 MA-POLYDOROS LX-KLH KLINOSKOP – HFLUROVISION 3000 WITH IITV (FLUROSCOPY),
- WIPRO GE X RAY MACHINE 525 MA DX 525 WITH IITV (FLUROSCOPY),
- WIPRO GE X-RAY MACHINE 400 MA-HF ADVANTAGE,
- WIPRO GE X-RAY MACHINE 300 MA,
- SIEMENS 320 MA-MULTIPHOS 450,

- DENTAL X-RAY 7MA-KODAK 2100230
- MAMMOGRAM UNIT 150 MA-MAMMOMAT 1000
- 128 SLICE CT OPTIMA 660
- CT SINGLE SLICE GE-HIGH SPEED NX / I,
- 16 SLICE CT-OPTIMA 520,
- MRI GE SIGNA HDXT 1.5 TESLA,
- SCANNER DX M AGFA,
- VITA PLUS CR,
- CLASSIC CR
- FILM PRINTER DRY STAR AXYS,
- FILM PRINTER DRY VIEW 6950 LASER IMAGER,
- PHILIPS C ARM 20 MA BV 25 P,
- SHIMANDZU C- ARM 200 AND OPESCOPE ACTIVO WHA 200,
- ZIEHM 8000 C ARM ZIEHM IMAGING GMBH
- RADIOGRAPHY MOBILE GENIUS 100 WIPRO GE,
- RADIOGRAPHY (MOBILE) GENIUS 60
- MULTI MOBILE 2.5 SIEMENS,
- STALLION 20

REFERENCES: -

Dr. Mithun Mathew Kozhuppakalam, Consultant Radiologist,MBBS, DMRD, Kinder Hospital, Kochi,Kerala, India. Email id: dr.mithun.m@kinderkochi.com	Sr. Lisanto FCC Incharge of Radiology Department Amala Institute of Medical Science, Thrissur, Kerala, India Ph: +919446723440
--	--

1

Т

Personal Profile:

Name	:	Neenu Thomas
Husband's Name	:	Seby Devassy
Date of Birth Religion Nationality Marital status Languages Known	:	Christian Indian

Passport details:

Passport No	:	R 0537084
Place of Issue	:	Cochin
Date of Issue	:	17/05/2017
Date of Expiry	:	16/05/2027

Educational Qualifications

Qualification	Institution	Name of University	Year
SSLC	U.H.S. Annanad	Board of Secondary Education, Kerala	March 2012
PLUS TWO	U.H.S.S. Annanad	Board of Higher Secondary Education, Kerala	March 2014

Declaration

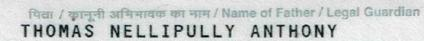
I hereby declare that all the information furnished above are true and correct to thebest of my knowledge, information, and belief.

Yours sincerely,

Neenu Thomas

NOITAVRESSO \ RUPTS

विविध सेवा/MISCELLANEOUS SERVICE



SHEEBA THOMAS

पति या परनी का नाम/ Name of Spouse

पता / Address

34

NELLIPULLY HOUSE, ANNANAD PO


KADUKUTTY, THRISSUR

PIN: 680309, KERALA, INDIA

पुराने पासपोर्ट का नं. और इसके जारी होने की तिथि एवं स्थान / Old Passport No. with Date and Place of issue

C05060211927517







Christian Medical Association of India MEDICAL RADIATION TECHNOLOGISTS TRAINING COMMITTEE

PASS CERTIFICATE

This certifies that **Neenu Thomas** has completed the two-year course of instruction and practice in **Radiodiagnosis Technology** at **J.M.M.C & R.I. Thrissur** and passed the required examinations held in the month of **June 2016**.

Lechnon

Date : 22 July 2016

CO-CONVENOR

Reg. No : D15150

Convenor Dr. Rabi Raja Singh Co-Convenor, MRTTC-CMAI Department of Radiation Oncology Christian Medical College Valore - 632 004 Service with love

JUBILEE MISSION MEDICAL COLLEGE & REAEARCH INSTITUTE Thrissur – 5 Kerala, Ph: 0487 – 2432261 (CT- scan), 2432200, 2420361, 2421650 DEPARTMENT OF RADIODIAGNOSIS

DEPARTMENT OF RADIODIAGNOSIS <u>TRANSCRIPT OF DIPLOMA IN MEDICAL RADIATION</u> <u>TECHNOLOGISTS TRAINING AT JUBILEE MISSION MEDICAL</u> <u>COLLEGE & RESEARCH INSTITUTE, THRISSUR</u>

III. Name of the student	:	NEENU THOMAS
Year of training	:	2014 - 2016
rear of training		

Two year Radiographers Diploma Course run at Jubilee Mission Medical College & Research Institute Thrissur , Kerala , South India under the auspices of Christian Medical Association of India.

Duration of the Course

: Two Years

: Diploma in Radiography

II. Subjects Taught :

Leading to

Describe 1	Sections	Subject	Hour
Branon 1		Anatomy, Physiology and Pathology	
1 st year	I	Basics of Radiological Physics	140
	11	Radiographic Imaging	150
	IV	Communicative English	90
2 nd Year	V	Physics of Radiological Equipment	100
	VI	Hospital practice & Care of patient	140
	VII	Radiographic Technique in Routine Procedures	150
	VIII	Radiographic Technique in Special Procedures	110
	IX	Computer Skills	50

III. Hours of instruction on theory & clinical practice per week:

- 1. 15 hours of teaching per week ------) 1 year
- 2. 33 hours clinical practice per week ------) "
- 3. 9 hours of teaching per week ------) II year
- 4. 40 hours of clinical practice per week------) "

P.T.O

Service with love

JUBILEE MISSION MEDICAL COLLEGE & REAEARCH INSTITUTE Thrissur – 5 Kerala, Ph: 0487 – 2432261 (CT- scan), 2432200, 2420361, 2421650

DEPARTMENT OF RADIODIAGNOSIS

IV.	Total hours of teaching (theory only) for two years	No of hours
	Subject	180
	1. Anatomy, Physiology and Pathology	140
	2. Basics of Radiation Physics	150
	3. Radiographic Imaging	90
	4. Communicative English	140
	5. Hospital Practice and Care of Patient	100
	6. Physics of Radiodiagnosis and Equipment	150
	7. Radiographic Technique in Routine Procedures	110
	8. Radiographic Technique in Special Procedures	50
	9. Computer Skills	
	V. Total hours of Teaching & Practical training for 2 years: 1. During first year21	12 hours
	2. During second year21	56 hours

VI. Availability of diagnostic X-ray machine:

This training centre is equipped with 8 Diagnosis X-ray machines (DR - 1000mA – Discovery XR- 656, 800mA – Polydoros Lx , HELIOPHOS D 500 mA with IITV , 400 HF , portable machines 60mA, 100mA, 5- C-arm units, (BV-26, BV- 25, Allengers HF-49, BV- Endura , Multi mobil 5C), Mammography(FLAT SE), Computer Radiography (CR processor – CASULAXLII, Scanner, Drypix printer 700, Dry view laser image, carestream Classic CR SC 5258), four Ultrasound unit, two Whole body CT scanners - (1) Nxi Pro – Dual slice, (2) Optima – 660, 128 slice 5 cardiac Beat and 1.5 Tesla MRI (MAGNETOM VISION). Students are posted in rotation to all these machines under experienced instructors during training periods.

VII. Examination

1. Examination held for subjects I – IV at the end of 1st year and V- VIII at the end

of 2nd year, practical exam and viva voce – all subjects including computer skills.

PASS MARK - 50 % MINIMUM

Balachono

DR. M.R. BALACHANDRAN NAIR MD Professor & HOD

Dr. M. R. Balachandran. MD Prof & HOD Dept. of Hac 6-1 - agnosis Rej. No IC - - 3057 J.SMCH & RI Thri. ur.





Christian Medical Association of India MEDICAL RADIATION TECHNOLOGISTS TRAINING COMMITTEE

Branch -- I Radiodiagnosis Technology

Mark Certificate No: 48

Register No : D15150

Statement of Marks

This is to certify that Neenu Thomas appeared for the 2nd year examination of the CMAI Two-year Diploma course in Medical Radiation Technology, held on June 2016 at J.M.M.C & R.I. Thrissur and obtained the following marks.

Sec.	Subject	Max. Marks	Pass Mark	Marks obtained	Result
I	Anatomy, Physiology and Pathology	100	50	XX	xx
п	Basics of Radiological Physics	100	50	xx	xx
ш	Radiographic Imaging	100	50	xx	xx
IV	Communicative English	100	50	xx	xx
v	Physics of Radiological Equipment	100	50	52	Pass
[×] VI	Hospital Practice & Care of Patient	100	50	61	Pass
VII	Radiographic Technique in Routine Procedures	100	50	63	Pass
VIII	Radiographic Technique in Special Procedures	100	50	65	Pass
IX	Practical & Viva-voce including Computer skills	100	50	72	Pass

Date : 22 July 2016

Place : Vellore

OGI CONTROLL OF Mr. S. Johnson Arulraj Controller of Exems, MRTTC-CMAI



Christian Medical Association of India MEDICAL RADIATION TECHNOLOGISTS TRAINING COMMITTEE

Branch -- I Radiodiagnosis Technology

Mark Certificate No: 49

Register No : D15150

Statement of Marks

This is to certify that Neenu Thomas appeared for the 1st year examination of the CMAI Two-year Diploma course in Medical Radiation Technology, held on June 2015 at J.M.M.C & R.I. Thrissur and obtained the following marks.

Sec.	Subject	Max. Marks	Pass Mark	Marks obtained	Result
I	Anatomy, Physiology and Pathology	100	50	67	Pass
П	Basics of Radiological Physics	100	50	50	Pass
Ш	Radiographic Imaging	100	50	79	Pass
IV	Communicative English	100	50	62	Pass
v	Physics of Radiological Equipment	100	50	xx	XX
VI	Hospital Practice & Care of Patient	100	50	xx	xx
VII	Radiographic Technique in Routine Procedures	100	50	xx	XX
VIII	Radiographic Technique in Special Procedures	100	50	xx	xx
IX	Practical & Viva-voce including Computer skills	100	50	xx	xx

Date : 09 July 2015

Place : Vellore



Mr. S. Johnson Aruiraj Controller of Exams, MRTTC-CMAI

Christian Medical Association of India (Registered Under Societies Regn. Act of 1860 Reg. No. 17 of 1938-39 & BPT No. F. : 549 (N)) Diploma This is to certify that lission College of ulied Health Sciences. Thris NEENU THOMAS has completed the two year course instruction and practice in Radiodiagnosis Technology at J.M.M.C. X R. I. THRISSUR and passed all the required examinations held in the month of JUNE 2016 Head, Trg. Centrer Convenor, Trg. Committee Dr. Paul Ravindran spital In e of Trichur S New Delhi Convenor CMAI - Medical Radiation Technologists Trg. Comm sur East-680 005. Khirala, 5 ha General Secretary, CMAI Diploma No. 324 Date 22/8/16 CHRISTIAN MEDICAL ASSOCIATION OF INDIA, Plot No. 2, A-3, Local Shopping Centre, Janak Puri, New Delhi-110058

No.M 132473 351F33616136112656489




GOVERNMENT OF KERALA GENERAL EDUCATION DEPARTMENT SECONDARY SCHOOL LEAVING CERTIFICATE

Register Number: 343583 Month & Year: MARCH 2012 No. of Chances : 1

1.	Name of Candidate	:	NEENU THOMAS
2.	Name in Regional Language		നീനു തോമസ്
3.	Name of School UNION H S ANNANAD	•	
4.	Admission No.	:	9271
5.	Date of Birth (in figures) (in words)	:	01/02/1997 FIRST FEBRUARY NINETEEN NINETY SEVEN
6.	Sex	:	FEMALE
7.	Religion & Caste	:	CHRISTIAN, ROMAN CATHOLIC
8.	Whether SC/ST/OEC/OBC/GL	:	GENERAL
9.	Nationality	:	INDIAN
10.	Name of Mother	:	SHEEBA THOMAS
11.	Name of Father	;	THOMAS N A
12.	Name of Guardian	5	THOMAS N A
13.	Home Address	:	NELLIPULLI, ANNANAD

KADUKUTTY P O, PIN: 680309, THRISSUR





This is to certify that the candidate herein has appeared for the SSLC Examination and secured the following grades Grade in words Grade Subject A Plus A+ First Language Paper - I (MALAYALAM) A Plus First Language Paper - II (MALAYALAM) A+ **B** Plus B+ English Hindi A Plus A+ **B** Plus B+ Social Science Physics C+ C Plus Chemistry C+ C Plus Biology A A Only Mathematics В **B** Only Information Technology A A Only RANGE OF GRADES
 A+
 90% and above:
 Outstanding
 B
 60% - 69% :
 Good

 A
 80% - 80%
 :
 Excellent
 C+
 50% - 50% :
 Above Average

 B+
 70% - 79%
 :
 Very Good
 C
 40% - 40% :
 Average
D+ 30% - 39% : Marginal D 20% - 29% : Need Improvement E Below 20% : Need Improvement Eligibility for higher studies - Minimum D+ grade for each paper



ELIGIBLE FOR HIGHER STUDIES 5 JOHNS V. JOHN

26/04/2012

SECRETARY Board of Public Examinations, Kerala

AGJ#14G 34174E9 5334568



GOVERNMENT OF KERALA BOARD OF HIGHER SECONDARY EXAMINATION THIRUVANANTHAPURAM

-10-10-10-10

1

日子に

41

CERTIFICATE

No. HSF 2/2014/231066		CERTIFICATE							Register Number 1222554			22554	
This is to certify that Mr. Ms. NEENU THO:						********							EXAMINATION
SCIENCE GROUP) bet		2014		He	She is		ELI	IGIBL				higher studies.	
The Scores and Grades obtained by the Candidate are		STAF	- P		FCON	DAF		-			Chances :		
SUBJECTS	CE	CE TE TO		SECOND VI		TE	Total	GRAND T		TE	Orade		Grade in Words
PART I ENGLISH	19	52	71	20	-	59	79	39		111	150	B+	B plus
PART II MALAYALAM	20	78	98	20	-	71	91	40		149	189	A+ -	A plus
PART III (Optionals) PHYSICS	19	18	37	20	24	19	63	39	24	37	100	C+	C plus
CHEMISTRY	19	35	54	19	33	19	71	38	33	54	125	В	B only
STOLOGY	20	23	43	20	37	36	93	40	37	59	136	В	B only
HOME SCIENCE	20	49	69	20	35	39	94	40	35	85	163	A	A only

of the P

month with many with

Date of publication of result 13-05-2014

we share the strength of the strength of the strength of the

SECRETARY Board of Higher Secondary Examination,

Government of Kerala

E-mail: director@amalaims.org Web : www.amalaims.org



Phone : +91 487 2304000 Fax : +91 487 2307020

AMALA INSTITUTE OF MEDICAL SCIENCES (An undertaking of Amala Cancer Hospital Society, No. 51/1978) Amala Nagar, Thrissur Dist., Kerala, India - 680 555

Ref: AIMS: HR-I (P)/e1101

17.05.2018

EXPERIENCE CERTIFICATE

This is to certify that **Ms. NEENU THOMAS** was in the service of Amala Institute of Medical Sciences as Radiographer Trainee in the Department of Radiodiagnosis from 16.01.2017 to 30.04.2018. During this training period she has gained experience related to the functions and operations of various equipments in Radiodiagnosis department. Her character and conduct during this period were found to be good.

Amala Institute of Medical Sciences is a 1000 bedded Multi-Specialty Hospital with advanced diagnostic and therapeutic facilities which can meet the entire requirements of the medical college attached to it.



Fr. Francis Kurissery CMI Director

Fr. Francis Kurissery CMI Director Amala Institute of Medical Sciences P.O.Amalanagar, Trichur-680 555 Kerala, Ph: 0487-2304103, 2304000 (franciskurissery@yahoo.com)



INDIAN SOCIETY OF Radiographers & Technologists

CERTIFICATE OF REGISTRATION & MEMBERSHIP



This is to certify that Ms. Neenu Thomas has been enrolled as a **Life time member** in this professional body since 07-09-2016

Reg.no: LM-MI 8894/2016 Issued under the official seal of ISRT on 09-09-2016

A. SELVAKUMAR President





SURESH MALAYATH General Secretary



P.B.No: 2547, T.C.6 / 772 (2),Prasanth Nagar Jn., Medical College P.O., Thiruvananthapuram- 695 011 Website: www.isrt.org.in Email: mailisrt@gmail.com, info@isrt.org.in





AMALA® INSTITUTE OF MEDICAL SCIENCES (An Undertaking of Amala Cancer Hospital Society) NABH Accredited & ISO 9001:2015 Certified Hospital Amala Nagar, Thrissur- 680 555 Kerala, India



Ref: AIMS: HR-I (P)/e1506

18.10.2019

EXPERIENCE CERTIFICATE

This is to certify that **NEENU THOMAS** was in the service of Amala Institute of Medical Sciences as Radiographer in the Department of Radiodiagnosis from 16.01.2017 to 30.04.2018, from 17.05.2018 to 16.05.2019 and from 04.06.2019 to 14.09.2019.

She has gained experience in operating and dealing with X-ray machines Digital Radiography 1000mA-Philips dura diagnost, Digital Radiography DEFINUM 6000 GE, Siemens X-ray machine 800 mA-POLYDOROS LX-KLH Klinoskop-H Flurovision 3000 with IITV (FLUROSCOPY), Wipro GE X Ray Machine 525 mA-DX-525 with IITV (FLUROSCOPY), Wipro GE X-ray Machine 400 mA-HF Advantage, Wipro GE X-ray Machine 300mA, Siemens 320mA-Multiphos-450, Dental X-ray-7mA-Kodak-2100230, Mammogram unit 150mA-Mammomat-1000, 128 SLICE CT-OPTIMA660, CT Single Slice GE-High Speed NX/I, 16 SLICE CT-OPTIMA 520, MRI-GE Signa HDXT-1.5 TESLA, Scanner- DX-M AGFA, Vita Plus CR, Classic CR, Film Printer-DRY STAR AXYS, Film Printer- Dry View 6950 Laser imager, Philips C-Arm 20mA-BV-25p, Shimadzu-C-Arm 200 and opescope Activo WHA 200, Ziehm 8000 C-Arm- Ziehm imaging GmbH, Radiography (mobile)- Genius-100 Wipro GE, Radiography (mobile)-Genius-60, Multi mobile 2.5 siemens, Stallion 20, PET CT Scan-GE Discovery 600. She was sincere, Co-operative and hardworking. Her character and conduct during this period were found to be good.

Amala Institute of Medical Sciences is an NABH accredited 1000 bedded Multi-Specialty Hospital with advanced diagnostic and therapeutic facilities.

THRISSUR &

Fr. Francis Kurissery CMI Director

Fr.Francis Kurissery CMI Director Amala Institute of Medical Sciences P.O. Amalanagar, Trichur-680 555 Kerala, Ph: 0487-2304103, 2304000 (franciskurissery@gmail.com)

Phone : 0487-2304000 (Hospital) : 0487-2304116 (Med. College)

E-mail: amalamch@amalaims.org Web : www.amalaims.org